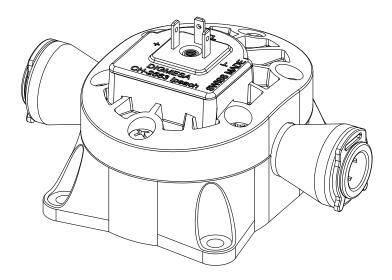
# DATA SHEET





# EPI Arnite John Guest 3/8" Part number: 930-0502-V01

Digmesa AG, Keltenstrasse 31, CH—2563 Ipsach / Switzerland Phone +41 (32) 332 77 77, Fax +41 (32) 332 77 88 www.digmesa.com Version 04 EPI Amite John Guest 3/8" 930-0502-V01 GB Page 1-5

# **General Description**

The EPI flowmeter is specifically suitable for fluid flow rate measurement of highly viscose media such as syrup, oil or detergent concentrates. Thanks to its special design and the epicycloid wheels, the EPI flowmeter is highly precise and allows extremely accurate flow measurement with minimal pressure loss.

Specific applications: Highly viscous media, high temperatures, high flow rates with low pressure loss and good chemical resistance. Hose diameters 3/8" (9.5mm) can be directly connected.

### Approvals / Standards

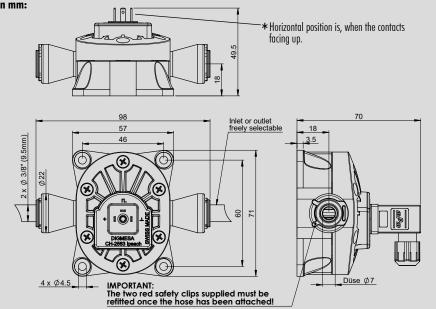
EN55014-1:00+A1:01+A2:02, EN61000-6-3:01+A11:04, IEC61000-6-3:06(ed.2.0), EN61000-3-2:06, IEC61000-3-2:05(ed.3.0), EN61000-3-3:95+A1:01+A2:05, IEC61000-3-3:94+A1:01+A2:05(Cons.ed 1.2), EN55014-2:97+A1:01, EN61000-6-1:01, IEC61000-6-1:05(ed.2)



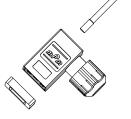
Material:		Technical data:		Electrical connection ratings:	
Housing:	PBT 35% GF	Flow rate:	0.06 - 5.35 l/min	Power supply:	+3.8 to $+24$ VDC
Bearing pin:	Inox 1.4435	Continuous operation	$_{\odot}$ < 500 rpm of the turbine	Consumption:	<8 mA
	Aluminium oxide on request	Measuring accuracy:	+/- 1.0% *	Signal connection:	Open collector NPN
Nozzle:	Ø 7.0mm like housing	Repetition:	<+/- 0.25%	Signal voltage:	0 VDC GND
O-ring:	FPM (Viton) EPDM on request	Temperature range:	as shown on page 3	Signal voltage.	(saturation $< 0.7$ V)
Turbine:	PEEK	Pressure range:	as shown on page 3	Signal load:	max. 20 mA
TUTDITIe:		Mounting position:	Horizontal *	Leakage current:	max. 10 µA
Magnets	NdFeB (Neodym) (not contact with the medium)	Nozzle size:	Ø 7.0 mm	Connections:	3Pin- AMP 2.8 x 0.8 mm
Srew:	PT-screw	Viscosity range:	approx. 5 - 5000 centistokes	Signal:	Square-wave output
510	(Phillips cross recessed)	notion, runger		Duty Cycle:	~50%
		* Accuracy in the line	ear range for individually		

calibrated equipment

### **Dimensions in mm:**



Included in the delivery: 3-pin valve connector Item number: 941-0010-3



Änderunaen im Sinne eines technischen Fortschritts behalten wir uns vor.

## RESISTANCE

Special regulations which must be complied with by the flowmeter manufacturer apply to each country, e.g. CE, NSF, FDA and SK. The various media flowing through the flowmeter differ from application to application. You are advised to enquire with the medium manufacturer as to whether the entire installation and the flowmeter are resistant to the medium itself (see Material)!

## ELECTRONIC

DIGMESA electronic circuitry is always designed for operation with DIGMESA flowmeters. Please note the following if connecting to other electronic circuitry:

• The flowmeter does not supply an output voltage but switches the signal terminal to 0 V ground (actuated) or leaves it open (non-actuated)

• There must be a pull-up resistor between power supply + and signal depending on electronic circuitry!

Version 04 EPI Arnite John Guest 3/8" 930-0502-V01 GB Pone 2-5

## Technical Specification

### Working Pressure and Temperature Range

Super Speedfit fittings are suitable for the following pressures and temperatures.

Temp.	Pressure		
	5/32" - 5/16"	3/8" -1/2"	
	4mm - 8mm	10mm - 22mm	
Air			
- 20°C	16 Bar	10 Bar	
Potable Liquids and Air			
+1°C	16 Bar	10 Bar	
+20°C	16 Bar	10 Bar	
+65°C	10 Bar	7 Bar	

Also suitable for vacuum

Depending on the tube used, under certain conditions fittings may be used at higher pressures and temperatures. Please refer to our Customer Services Department for guidance. Note 1 Bar = 14.5 PSIG.

### Tube Types

Plastic Tube - Polyethylene, nylon and polyurethane conforming to the tolerances shown below. For soft tubing or thin wall tube we recommend the use of tube inserts

Braided Tube - Use of Tube to Hose Stems listed on pages 5 and 12 is essential when using tube. Use of clamps to retain braided tube on barbs is recommended

Metal Tube (soft) - Brass, copper or mild steel conforming to the tolerances below

Metal Tube (hard) - We do not recommend Super Speedfit fittings for hard metal or chromium plated tubes

For stainless steel and other polished metal tubes we recommend the use of Superseal fittings. These are shown on page 9 of this brochure. It is essential that outside diameters be free from score marks and that the tube be deburred before inserting the fitting.

#### Tube Tolerances

Super Speedfit fittings are offered for tubes with outside diameters to the following tolerances.

Size (inches)	5/32 - 3/16	1/4 - 1/2	
Tolerance (inches)	+0.001 / -0.003	+0.001 / -0.004	
		6mm - 22mm	
Size (mm)	4mm - 5mm	6mm - 22mm	

#### Installation and System Testing

Fittings and tube should be kept clean and undamaged before use All tube and fittings installations must be pressure tested after installation to ensure system integrity before handing over to the final user. See also "How to make a connection"

#### 1/4 Turn Valves

These valves have been designed to allow temporary servicing of downstream equipment and must only be used in the fully open or fully closed position. DO NOT USE THESE VALVES: In a partially open position to control flow; to provide a permanent termination; without tubing as embled or plugged (or threaded connections sealed, or as a tap or "faucet"

#### Chemicals

For use with chemicals or other potentially aggressive liquids, please refer to our Customer Services Department.

Super Speedfit fittings are not recommended for use with explosive gases, petroleum spirits, and other fuels or for central heating systems.

#### Collet Covers

Are available as additional security against removal of the tube or to provide a simple means of colour coding. The cover is offered in a range of six colours. Please see page 26 of this brochure.

#### **Collet Covers**

Are available as additional security against removal of the tube or to provide a simple means of colour coding. The cover is offered in a range of six colours. Please see page 26 of this brochure.

Food Quality 밋낌 All the fittings in the brochure are produced in Food and Drug Administration (FDA) approved materials and are therefore recommended for food quality applications

### Maximum Torque Values for Plastic Threads BSP, BSPT & NPT.

Plastic threads are not generally as strong as brass threads. Customers and end users should be aware of this when choosing products for their applications. Overtightening of plastic threads will cause undue stress and eventual cracking and leakage. The maximum torque figures for BSP and BSPT threads used on John Guest fittings in mating threads conforming to the relevant BS or International thread standards are shown below.

	Threads		
	1/8 - 1/4	3/8 - 1/2	3/4
Max. Torque	1.5Nm	3.0Nm	4.0Nm

John Guest recommend OEM customers to consider replacing threaded ports with the more modern Cartridge Systems

It is recommended that all installations are checked prior to use to determine that a seal has been made

#### Maintenance and Replacement Intervals

John Guest products generally require little maintenance but as a minimum we recommend routine visual inspection. Frequency of visual inspection will depend on severity of application and risk of failure. If after visual inspection John Guest products appear damaged, cracked, charred, discoloured, heat distorted or corroded they should be replaced. Any product that is or appears to be leaking should be replaced.

Product life is affected by the severity of the application, the hostility of the working environment and contact with aggressive chemicals or liquids. It is therefore important that specific replacement intervals be considered by specifiers/users/customers based on previous service life or when failure could result in unacceptable downtime, damage or injury risk

## Cleaners and Sanitising of Acetal Fittings The external surfaces of John Guest products must not come into contact

with oxidising or acidic cleaners and sanitising agents, for example (but not limited to) those below pH 4, high in sodium hypochlorite level (bleach) or containing hydrogen peroxide. Our plastic material suppliers recommend ECOLAB Oasis 133 as a suitable cleaner for the external surfaces of acetal products manufactured by John Guest.

Several different methods exist for sanitising the internal surfaces of fluid systems, including sodium hypochlorite, hydrogen peroxide, chlorine dioxide or ozone. It is entirely the responsibility of the end user to determine if the chosen method is suitable for use with John Guest products over the planned working life of the system. However, to avoid unnecessary early failure, John Guest requires that the disinfection solution must be immediately flushed out at all draw off points with fresh, wholesome water at the end of the disinfection period. The solution must not be left in the system. Disinfection solutions must only come into contact with the internal (fluid carrying) surfaces of the system. If any other surfaces of a fitting come into contact with disinfection solution the whole fitting must be replaced immediately. Details of which products are made from Acetal are shown in our catalogues but generally John Guest products incorporating Acetal are designated by the part number prefix PI, PM, CI, CM and RM. Polypropylene fittings offer greater resistance to aggressive chemicals than Acetal fittings. Polypropylene does not have the same mechanical properties as Acetal and John Guest polypropylene fittings are generally designated by the part number prefix PP or PPM.

#### Side Loads

Fittings should not be subject to excessive side loads and they should not be used as support brackets. Tubing and fittings should be adequately supported to prevent excessive side loading.

#### Warranty

Whilst we give a warranty against defects in manufacture or materials, it is the responsibility of the specifier to ensure that fittings and related products are suitable for their application. The installation must be carried out correctly in accordance with our recommendations, complying with recognised codes of practice and relevant national standards, and be properly maintained. Please refer to our terms and conditions of sale

### Important:

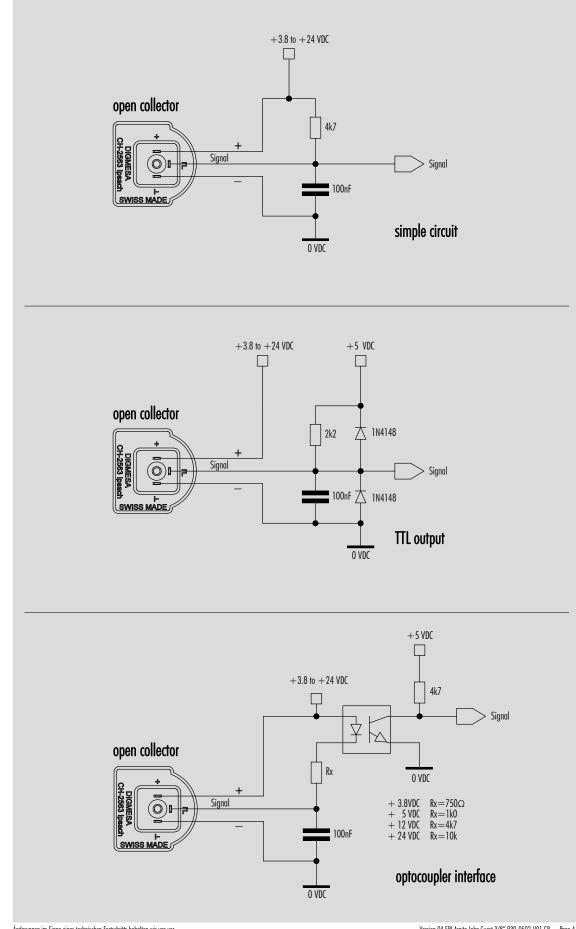
Secures the collet in its position to prevent an accidental disconnection of the tube.

Änderunaen im Sinne eines technischen Fortschritts behalten wir uns vor



Version 04 FPI Arnite John Guest 3/8" 930-0502-V01 GB Prine 3-5

# Interface Connection: Examples Open Collector

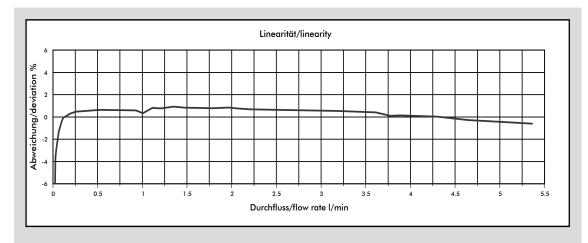


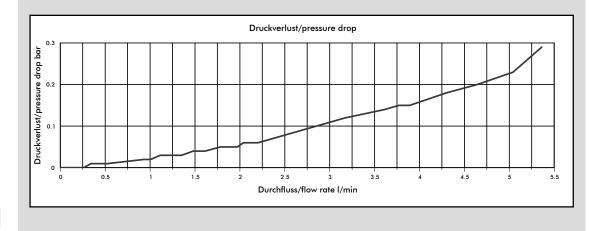
Änderungen im Sinne eines technischen Fortschritts behalten wir uns vor

Version 04 EPI Arnite John Guest 3/8" 930-0502-V01 GB Page 4-5

Digmesa AG, Keltenstrasse 31, CH-2563 Ipsach / Switzerland, Phone +41 (32) 332 77 77, Fax +41 (32) 332 77 88, www.digmesa.com

# Measurement Curve EPI Ø7.00mm





Medium for these linearity and pressure loss curves: Cola syrup (approx. 24 centistokes).

Nozzle size	Pulses/litre	g/pulse	min. flow rate in [litres/min] at linear start	max. flow rate in [litres/min]	Pressure loss in [bar]
Ø 7.00 mm	462	2.1	0.06	5.35	0.29

The values specified must be considered as approximate values.

The number of pulses per litre may differ depending on medium and installation. We recommend to calibrate the number of pulses per litre in line with the complete installation.

# MEASUREMENT TIPS

- Ensure that there is no fast-pulsatory movement of the media
- Ensure that there are no reverse pressure surges
- Ensure that there is no air in the system
- Keep the pressure loss as small as possible
- Note the mounting position of the flowmeter
- Min/max flow should be in the linear range of the selected flowmeter
- Clean the system at appropriate intervals
- Avoid electrical current peaks
- Incorrect cabling of power supply +, signal and ground will destroy the flowmeter
- Do not mechanically load electrical contacts
- Avoid moisture on the electrical contacts
- Avoid stray pick-up via the cable (Do not lay cables in parallel with high current loads)

Änderungen im Sinne eines technischen Fortschritts behalten wir uns vor.